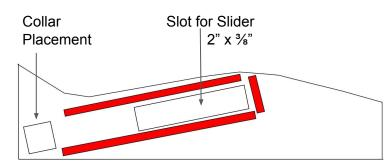
Bear Slider Card Measurements

The finished card size will be 5"x 7" which include the pull tab, making the cardbase $6 \frac{1}{2}" \times 5"$.


You will need a scrap of Acetate to attach the bear to the slider tab ½" x 3" that can be trimmed as needed.

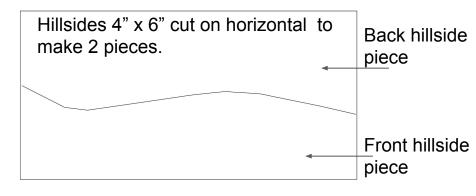
The height of the hillside is to personal choice. I will give you my approx. measurements, refer to diagrams.

Please watch video tutorial with instructions on: https://youtu.be/AzGsDJkLhsl



This is the middle hillside piece for the slider pull tab, it should be $6 \frac{1}{2}$ " in length and about $\frac{1}{8}$ " shorter in width. The red strips are for placement of foam tape.





Pull tab 6'"x ½"

Collar 1 5/8" x1/2"